

WHITE PAPER

Magnetic Module for Bead-Based Extraction and Purification

Magnetic Plate to Engage and Disengage with Labware

Written byOpentrons



Product Description

The Opentrons Magnetic Module is a device that automatically engages and disengages high-strength neodymium magnets to seated well plates within the module housing. The module can readily be used with the Opentrons App. The Magnetic Module comes with two separate adjustable plate brackets for supporting standard and deep well labware. Users are able to remove or swap brackets by unscrewing the module's thumb screw.

The magnetic plate on the module supports many different magnetic bead products for extraction and purification of nucleic acids. The brackets support protocols with standard or deep 96 well plates with volumes ranging from 10 μ L to 2 mL. For more information on designing a protocol on the Magnetic Module, please refer to the Nucleic Acid Purification Technical Note.



Magnetic Module with 0.2 mL 96 well PCR plate

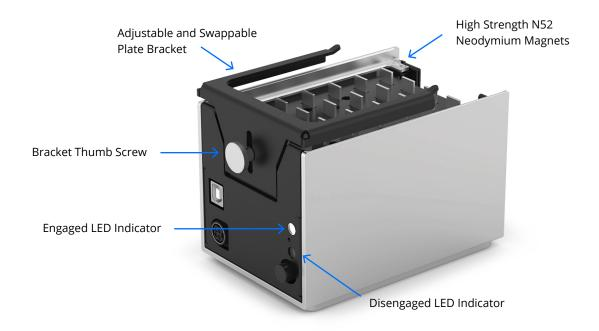


Magnetic Module with 2 mL Deep Well Plate

Magnetic Module Overview

WELL PLATE COMPATIBILITY

The standard plate bracket supports 0.2 mL plate sizes up to 22 mm in vertical height. The deep well bracket supports deep well trays up to 47 mm in vertical height.



ADAPTER MAGNETS

The Magnetic Module ships with Adapter Magnets that provide extra magnetic strength for applications that require it. Opentrons recommends using the Adapter Magnets if you are experiencing bead loss after 10 minutes with the Magnetic Module engaged. To use the Adapter Magnets, snap them into place on both sides of the permanent magnets.

If you require Adapter Magnets and they were not included with your Magnetic Module GEN2, contact Opentrons Support.



Data

EVALUATION IN NEST FULL SKIRT 96 WELL PLATES

The Opentrons Magnetic Module GEN2 has been evaluated to determine the amount of time it takes for the supernatant to become clear. All trials took place at the default height (18 mm) on the Magnetic Module for 8 bead types. Each test was performed in a NEST full skirt 96 well plate. For each bead type, 4 volumes were measured: 20 µl, 30 µl, 40 µl, and 50 µl. At each volume, wells A1, A6, A12, D6, E7, H1, and H12 were filled to determine how pelleting changed across the plate. Starting from 0 minutes (Figure 1), images of the plate were taken in 1-minute increments and the wells were observed until all wells had a clear supernatant (Figure 2). The results for the extraction cleanup beads can be seen in Table 1, the results for the NGS kit beads can be seen in Table 2, and the results for library preparation can be seen in Table 3.

96 well plate with no pelleting

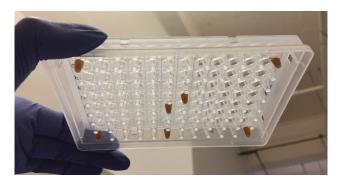


FIGURE 2

96 well plate with clear supernatant

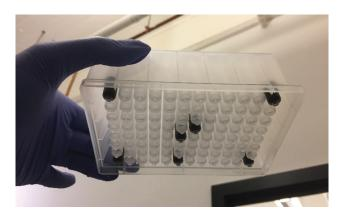


EVALUATION IN NEST DEEP WELL PLATES

For the deep well plate experiments, 1 ml and 2 ml deep well plates were used. The same designated wells were used as before, in the 96 well plates on the Opentrons Magnetic Module GEN2 at the default height for each test. For these experiments, only Omega Bio-Tek's Mag-Bind® HDQ beads were used. To prepare these beads, 400 μL of HDQ Binding Buffer and 20 μL of Mag-Bind® Particles HDQ were added to each well and pipetted repeatedly to mix well. As with the 96 well plate, starting from 0 minutes (Figure 3), images of the plate were taken in 1-minute increments and the wells were observed until all wells had a clear supernatant.

FIGURE 3

NEST 1 mL deep well plate with beads fully suspended



NEST 1 mL deep well plate with clear supernatant



TABLE 1
Pelleting Times for Extraction Cleanup Beads at Default Height

COMPANY	BEADS	VOLUME	ENGAGE HEIGHT	TIME TO PELLET
Beckman Coulter	SPRIselect	20 μL	default	6 min
Beckman Coulter	SPRIselect	30 µL	default	6 min
Beckman Coulter	SPRIselect	40 μL	default	8 min
Beckman Coulter	SPRIselect	50 μL	default	8 min
Qiagen	QlAseq	20 μL	default	5 min
Qiagen	QIAseq	30 µL	default	5 min
Qiagen	QlAseq	40 µL	default	5 min
Qiagen	QIAseq	50 μL	default	7 min
Omega Bio-Tek	Mag-Bind RxnPure Plus	20 μL	default	5 min
Omega Bio-Tek	Mag-Bind RxnPure Plus	30 µL	default	5 min
Omega Bio-Tek	Mag-Bind RxnPure Plus	40 μL	default	6 min
Omega Bio-Tek	Mag-Bind RxnPure Plus	50 μL	default	8 min

TABLE 2
Pelleting Times for NGS Kit Beads at Default Height

COMPANY	BEADS	VOLUME	ENGAGE HEIGHT	TIME TO PELLET
Beckman Coulter	AMPure XP	20 μL	default	5 min
Beckman Coulter	AMPure XP	30 μL	default	5 min
Beckman Coulter	AMPure XP	40 μL	default	5 min
Beckman Coulter	AMPure XP	50 μL	default	6 min
Omega Bio-Tek	Mag-Bind TotalPure NGS	20 μL	default	5 min
Omega Bio-Tek	Mag-Bind TotalPure NGS	30 µL	default	5 min
Omega Bio-Tek	Mag-Bind TotalPure NGS	40 μL	default	6 min
Omega Bio-Tek	Mag-Bind TotalPure NGS	50 μL	default	8 min
BASE Prime	pureBASE	20 μL	default	6 min
BASE Prime	pureBASE	30 μL	default	6 min
BASE Prime	pureBASE	40 μL	default	7 min
BASE Prime	pureBASE	50 μL	default	7 min

TABLE 3
Pelleting Times for Library Preparation Beads at Default Height

COMPANY	BEADS	VOLUME	ENGAGE HEIGHT	TIME TO PELLET
iGenomX	Riptide High Through-put Rapid Library Prep	20 μL	default	4 min
iGenomX	Riptide High Through-put Rapid Library Prep	30 µL	default	6 min
iGenomX	Riptide High Through-put Rapid Library Prep	40 μL	default	7 min
iGenomX	Riptide High Through-put Rapid Library Prep	50 μL	default	8 min
illumina	Nextera DNA Flex Library Prep	20 μL	default	4 min
illumina	Nextera DNA Flex Library Prep	30 µL	default	4 min
illumina	Nextera DNA Flex Library Prep	40 μL	default	7 min
illumina	Nextera DNA Flex Library Prep	50 μL	default	6 min

TABLE 4

Deep Well Results

MAGNET	PLATE	COMPANY	BEADS	VOLUME	ENGAGE HEIGHT	TIME TO PELLET
N42	1 mL Deep Well	Omega Bio-Tek	Mag-Bind HDQ	420 µL	default	1 min
N42	2 mL Deep Well	Omega Bio-Tek	Mag-Bind HDQ	420 µL	default	1 min

CONSIDERATIONS

When using heavy beads such as Omega Bio-Tek's Mag-Bind HDQ beads, it is important to note that these beads settle quickly when left to stand. Beads should be mixed thoroughly immediately prior to usage to prevent premature settling of the beads from the supernatant.

POWER USAGE

Module input: 36 V, 2 A

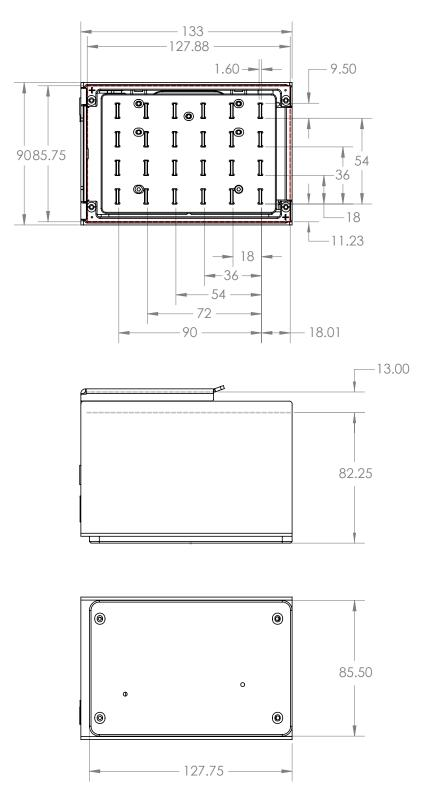
Power adapter input: 100-240 VAC, 50/60 Hz

Dimensional Drawings

Standalone Magnetic Module mass is 1.5kg. Millimeter units are shown in all dimensional drawings.

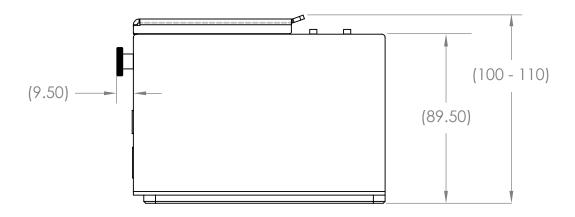
DIMENSIONAL DRAWINGS

Magnetic Module



DIMENSIONAL DRAWINGS

Magnetic Module with Standard Plate Bracket



DIMENSIONAL DRAWINGS

Magnetic Module with Deep Well Plate Bracket

